

| Δ | 3 | n | Q | 5 | a | _ |
|---|---|---|---|---|---|---|
| m | | u | О | _ | 2 | _ |

| base number |
|-------------|
|-------------|

Temperature (Diamond)

1.To build a product code in our configurator select the specify button on the base model # product page

2. To build a manual product code on this datasheet choose from the options listed below in blue font and add the suffix to the base model #

GENERAL

| Series: Sign Diva Flex | |
|----------------------------|--|
| Subseries: Sign Diva Flex | |
| Brand: Prolicht | |
| Division: Architectural | |
| Mounting Type: Suspension | |
| Mounting Location: Ceiling | |
| Subcategory: Pendant | |

| PHYSICAL | |
|--|--|
| Diameter (mm): 1100 | |
| Diameter (in): 43 ⁵ / ₁₆ | |
| Height (mm): 870 | |
| Height (in): 34 1/4 | |
| Light Distribution: Adjustable / Direct | |
| Weight (kg): 9 | |
| Weight (lbs): 11.2 | |

Diffuser: PMMA - Opal / Micro-Prism / Sparkling Secret / Vintage Industrial

Fixture Finish: SSR / BKV / CWI / CRY / HAB / UFT / ITA / RUA / FTG / MYG / LOD / PUS / FRO / FUP / KIA / POP / BLS / SPG / MEY / GOH / GUM / CHC / COM / ABZ / JAG / OBR / MOS / ROR

Fixture Material: Extruded Aluminum / Steel

ELECTRICAL

Lamp Type: LED (Zhaga Standard)

Input Wattage (W): 169.4 Total Output Wattage (W): 135

Dimming: Tri-Mode (Non-Dimming and Phase Dimming (120Vac only) and 0-10V Dimming)

Driver Included: Yes

Driver Location: Integrated

Driver Type: Constant Current - Universal

Driver Class: Class 2

Input Voltage (V): 120 - 277

Constant Current (MA): 600

Color Temperature (°K): 2700 / 3000 / 3500 / 4000

Max. Delivered Lumen (lm): 16002 / 17172 / 19937 / 20344 Nominal Lumen (lm): 18992 / 20305 / 23575 / 24056

CRI: >90 CRI

Lamp Life (hrs): 50000


OPTICAL

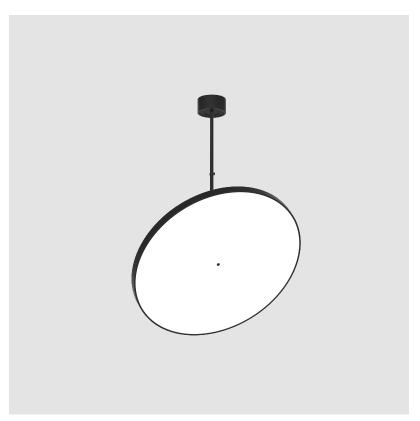
Adjustability: Rotational 170°; Tilt 90°

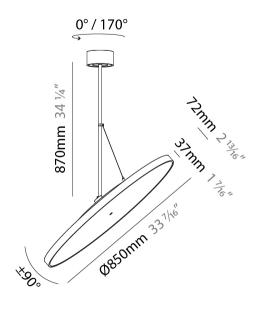
RATINGS AND CERTIFICATIONS

Certified By: Certified for North American Standards

IP rating: IP20





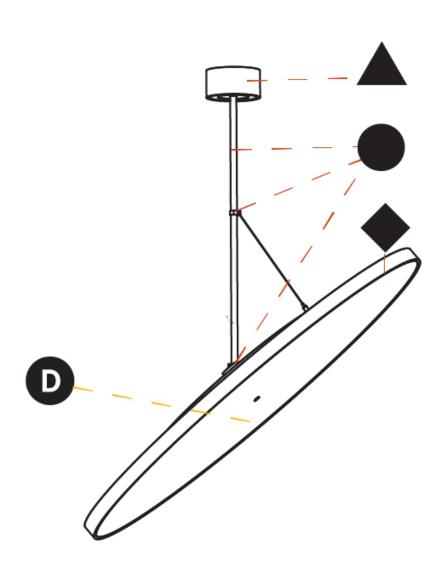






A30859-

| PROJECT | |
|-----------|---|
| ТҮРЕ | _ |
| SPECIFIER | _ |
| QUANTITY | _ |
| DATE | _ |







| Δ | 3 | n | Q | 6 | n | _ |
|---|---|---|---|---|---|---|
| | | | | | | |

base number LE

.ED Dimming Color Finishes Temperature (Diamond)

es Finishes ond) (Triangle) Finish (Circl Diffuser

1.To build a product code in our configurator select the specify button on the base model # product page

2. To build a manual product code on this datasheet choose from the options listed below in blue font and add the suffix to the base model #

GENERAL

| Series: Sign Diva Flex | |
|----------------------------|--|
| Subseries: Sign Diva Flex | |
| Brand: Prolicht | |
| Division: Architectural | |
| Mounting Type: Suspension | |
| Mounting Location: Ceiling | |
| Subcategory: Pendant | |

PHYSICAL

| Shape: Round | |
|---------------------|--|
| Diameter (mm): 1100 | |
| Diameter (in): 43 ½ | |
| | |

Height (mm): 1620 Height (in): 63 ³/₄

Light Distribution: Adjustable / Direct

Weight (kg): 15.3 Weight (lbs): 33.66

Diffuser: PMMA - Opal / Micro-Prism / Sparkling Secret / Vintage Industrial

Fixture Finish: SSR / BKV / CWI / CRY / HAB / UFT / ITA / RUA / FTG / MYG / LOD / PUS / FRO / FUP / KIA / POP / BLS / SPG / MEY / GOH / GUM / CHC / COM / ABZ / JAG / OBR / MOS / ROR

Fixture Material: Extruded Aluminum / Steel

ELECTRICAL

Lamp Type: LED (Zhaga Standard)

Input Wattage (W): 169.4 Total Output Wattage (W): 135

Dimming: Tri-Mode (Non-Dimming and Phase Dimming (120Vac only)

and 0-10V Dimming)

Driver Included: Yes

Driver Location: Integrated

<u>Driver Type: Constant Current - Universal</u> <u>Driver Class: Class 2</u>

Input Voltage (V): 120 - 277

Constant Current (MA): 600

LED

Color Temperature (°K): 2700 / 3000 / 3500 / 4000

Max. Delivered Lumen (lm): 16002 / 17172 / 19937 / 20344 Nominal Lumen (lm): 18992 / 20305 / 23575 / 24056

CRI: >90 CRI

Lamp Life (hrs): 50000


OPTICAL

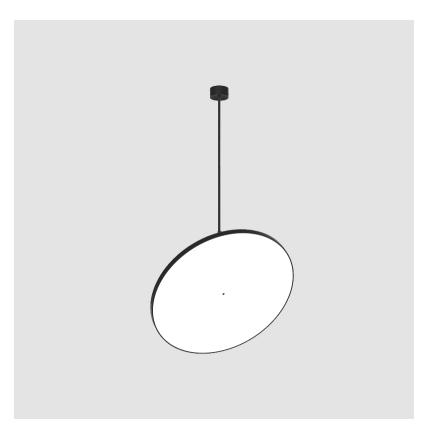
Adjustability: Rotational 170°; Tilt 90°

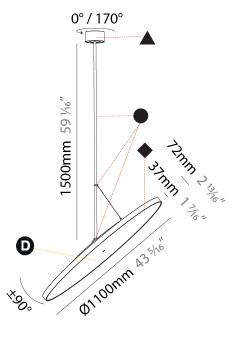
RATINGS AND CERTIFICATIONS

Certified By: Certified for North American Standards

IP rating: IP20





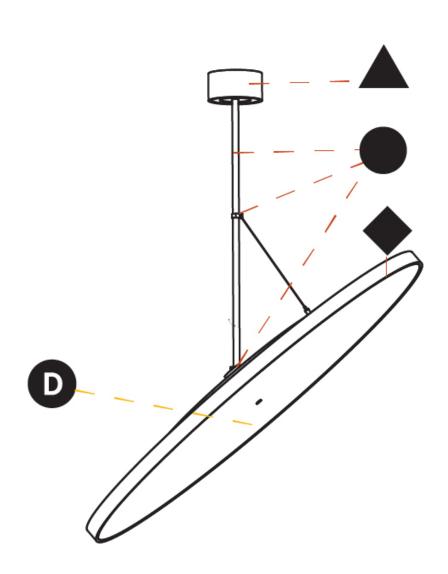






A30860-

| PROJECT | |
|----------|---|
| YPE | _ |
| PECIFIER | _ |
| QUANTITY | _ |
| DATE | _ |







| Δ3 | n | R | 6 | 9 | - | |
|----|---|---|---|---|---|--|
| | | | | | | |

| base number | LED | Color | Finishes | Finishes | Finishes | Diffuser |
|-------------|---------|-------------|-----------|------------|----------|----------|
| | Dimming | Temperature | (Diamond) | (Triangle) | (Circle) | |

1.To build a product code in our configurator select the specify button on the base model # product page

2. To build a manual product code on this datasheet choose from the options listed below in blue font and add the suffix to the base model #

GENERAL

| Series: Sign Diva Flex | |
|----------------------------------|--|
| Subseries: Sign Diva Flex Korona | |
| Brand: Prolicht | |
| Division: Architectural | |
| Mounting Type: Suspension | |
| Mounting Location: Ceiling | |
| Subcategory: Pendant | |

PHYSICAL

| | PHISICAL |
|--|--|
| | Diameter (mm): 1100 |
| | Diameter (in): 43 ⁵ / ₁₆ |
| | Height (mm): 870 |
| | Height (in): 34 1/4 |
| | Light Distribution: Adjustable / Direct |
| | Weight (kg): 15.3 |
| | Weight (lbs): 33.66 |
| | |

Diffuser: PMMA - Opal / Micro-Prism / Sparkling Secret / Vintage Industrial

Fixture Finish: SSR / BKV / CWI / CRY / HAB / UFT / ITA / RUA / FTG / MYG / LOD / PUS / FRO / FUP / KIA / POP / BLS / SPG / MEY / GOH / GUM / CHC / COM / ABZ / JAG / OBR / MOS / ROR

Fixture Material: Extruded Aluminum / Steel

ELECTRICAL

Lamp Type: LED (Zhaga Standard)

Input Wattage (W): 145
Total Output Wattage (W): 135

Dimming: Tri-Mode (Non-Dimming and Phase Dimming (120Vac only) and 0-10V Dimming)

Driver Included: Yes
Driver Location: Integrated
Driver Type: Constant Current - Universal
Driver Class: Class 2

Input Voltage (V): 120 - 277 Constant Current (MA): 600

LED

Color Temperature (°K): 2700 / 3000 / 3500 / 4000

Max. Delivered Lumen (lm): 16002 / 17172 / 19937 / 20344

Nominal Lumen (lm): 18992 / 20305 / 23575 / 24056

CRI: >90 CRI

Lawrent if a (lawren)

Lamp Life (hrs): 50000

OPTICAL

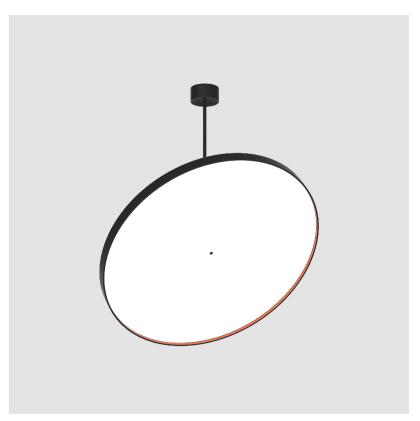
Adjustability: Rotational 170°; Tilt 90°

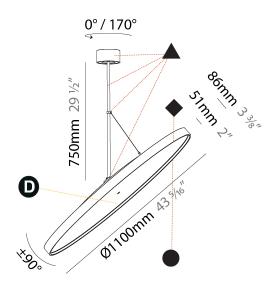
RATINGS AND CERTIFICATIONS

Certified By: Certified for North American Standards

IP rating: IP20





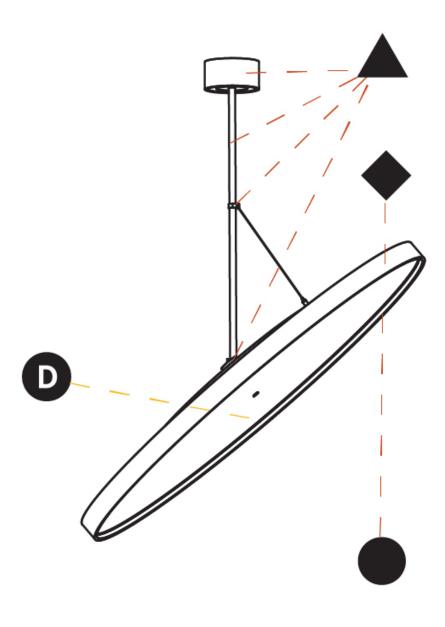






A30869-

| PROJECT | | |
|-----------|--|--|
| TYPE | | |
| SPECIFIER | | |
| QUANTITY | | |
| DATE | | |







| A30870- | - | - | - | - |
|---------|---|---|---|---|
| | | | | |

| | 150010 | | | | | | | |
|-------------|----------------|----------------------|--------------|------------------------|----------|----------|--|--|
| base number | LED Dimming | Color Temperature | | Finishes (Triangle) | | Diffuser | | |
| | Dillilling | remperature | (Didiliolid) | (IIIdiigic) | (Circic) | | | |

1.To build a product code in our configurator select the specify button on the base model # product page

2. To build a manual product code on this datasheet choose from the options listed below in blue font and add the suffix to the base model #

GENERAL

| Series: Sign Diva Flex | |
|----------------------------------|--|
| Subseries: Sign Diva Flex Korona | |
| Brand: Prolicht | |
| Division: Architectural | |
| Mounting Type: Suspension | |
| Mounting Location: Ceiling | |
| Subcategory: Pendant | |

| Subcategory. Feridant |
|--|
| PHYSICAL |
| Shape: Round |
| Diameter (mm): 1100 |
| Diameter (in): 43 ⁵ / ₁₆ |
| Height (mm): 1620 |
| Height (in): 63 ³ / ₄ |
| Light Distribution: Adjustable / Direct |
| Weight (kg): 15.5 |
| Weight (lbs): 34.1 |
| Height (mm): 1620 Height (in): 63 ³ / ₄ Light Distribution: Adjustable / Direct Weight (kg): 15.5 |

Diffuser: PMMA - Opal / Micro-Prism / Sparkling Secret / Vintage Industrial

Fixture Finish: SSR / BKV / CWI / CRY / HAB / UFT / ITA / RUA / FTG / MYG / LOD / PUS / FRO / FUP / KIA / POP / BLS / SPG / MEY / GOH / GUM / CHC / COM / ABZ / JAG / OBR / MOS / ROR

Fixture Material: Extruded Aluminum / Steel

ELECTRICAL

Lamp Type: LED (Zhaga Standard)
Input Wattage (W): 145

Total Output Wattage (W): 135
Dimming: Tri-Mode (Non-Dimming and Phase Dimming (120Vac only)

Dimming: Tri-Mode (Non-Dimming and Phase Dimming (120Vac only) and 0-10V Dimming)

Driver Included: Yes

Driver Location: Integrated
Driver Type: Constant Current - Universal

Driver Class: Class 2 Input Voltage (V): 120 - 277

Constant Current (MA): 600

Color Temperature (°K): 2700 / 3000 / 3500 / 4000

Max. Delivered Lumen (lm): 16002 / 17172 / 19937 / 20344

Nominal Lumen (lm): 18992 / 20305 / 23575 / 24056

CRI: >90 CRI


Lamp Life (hrs): 50000

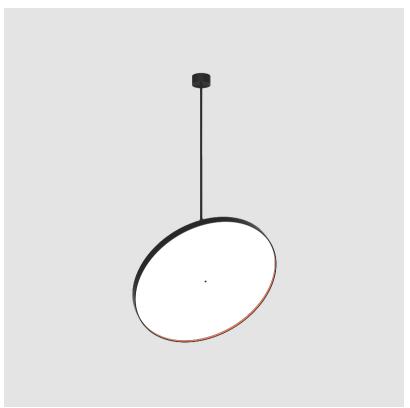
OPTICAL

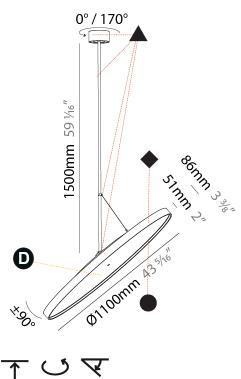
Adjustability: Rotational 170°; Tilt 90°


RATINGS AND CERTIFICATIONS

Certified By: Certified for North American Standards
| Prating: IP20





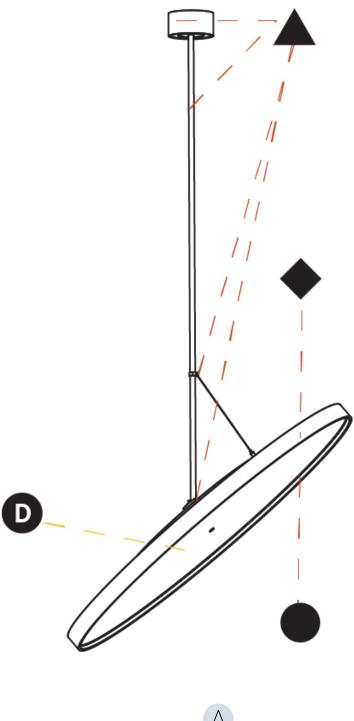






A30870-

| PROJECT | |
|-----------|--|
| TYPE | |
| SPECIFIER | |
| QUANTITY | |
| DATE | |







SIGN DIVA FLEX

COLOR FINISH CHART

| PROJECT | | |
|-----------|--|--|
| TYPE | | |
| SPECIFIER | | |
| QUANTITY | | |
| DATE | | |

Fixture Finish



Digital: Not all screens are calibrated the same, and therefore, colors will appear differently between screens. **Physical:** When texture is involved, there will be variations in color, character and tone within a product series and between product families.

Gun Metal: No Gun Metal finish is alike. It combines a mixture of transparent and black color particles which ensures a highly individual effect and no luminaire being identical. **Champagne Cream, Copper Mine, Ancient Bronze + Jazz Gold:** These finishes have slight fading from specific powder coating production. Each luminaire will slightly vary.





SIGN DIVA FLEX

| PROJECT | | |
|-----------|--|--|
| TYPE | | |
| SPECIFIER | | |
| QUANTITY | | |
| DATE | | |

LEGEND

| | | | | - | ' LIED / DCD DCDW / LI |
|-----------------------|--|----------|--|------------------|--|
| <u></u> | floor-mounted | ¥ | pivotable | ⊛ | special LED (upon request) RGB, RGBW, tunable, gold+, meat+, art+, fashion+ |
| 7 | wall and ceiling: recessed and surface mounted | S | rotating | 0 | warm dim / natural dimming LED |
| $\overline{\uparrow}$ | ceiling-mounted and wall-mounted | Œ | illuminate tilted | 0 | rechargeable battery powered |
| \rightarrow | wall-mounted | I | color of suspension cable | | fixture with natural vivid LED (upon request) |
| Y | omni-directional light distribution | + | length of suspension cable | CRI | color rendering index |
| | direct light distribution | | reflector degree selection | (K) | color temperature |
| | direct/indirect light distribution | s s | super spot | LM | lumen (luminous flux) |
| Y | indirect light distribution | * | lens | ₩) | efficacy (lumens per watt) |
| | asymmetric light distribution | 8 | lens pack | UGR | Unified Glare Rating (UGR) range from 5-40 |
| | aura light distribution | 0 | shine ring | * | marine grade (AISI 316 stainless steel) |
| R | round wall or ceiling cut-out | 0 | integrated shine ring with diffuser | 3 | walk on |
| Z) | square wall or ceiling cut-out | | free individual colors 01-29 | ② | drive on |
| 4 | the supplied jig specifies the cutout dimensions | Ĉ | individual colors: 00 (free of charge), 01-25 (extra charge) | DSC | Dark Sky Compliance |
| □ ** | minimum distance (meters) lamp - object | • | luminaire part to be colored (F1) | Ġ | Americans with Disabilities Act (less than 4" off the wall located between 27"-84" from floor) |
| $\hat{\pm}$ | recessed depth | | luminaire part to be colored (F2) | | lamp protected against explosion |
| 1 | ceiling thickness in mm | | luminaire part to be colored (F3) | | blown glass using traditional methods by master glass blower |
| 1 | ceiling thickness selection | | luminaire part to be colored (F4) | ● ⑨ | 100 |
| | dimmable DP (phase), DV (0-10V), DD (dali), DS (step-dim) | • | luminaire part to be colored (F5) | | protection class I, protection insulation |
| <u>جه</u> | included or excluded LED driver/transformer/ control gear | • | color of 3-circuit adaptor | | protection class II, protection insulation |
| 8 | separately switchable | \odot | indirect diffuser | . . | ETL Certified to UL and CSA Standards |
| 9 | sensor | O | direct diffuser | շ (Մ <u>)</u> սո | UL Certified to UL and CSA Standards |
| | remote control | 1 | ball-proof (upon request) | ® : | CSA Certified to UL and CSA Standards |
| J | available upon request | 9 | accessory | ② | Certified for North American Standards |

IP RATING

| IP20 | protected against ingress of solid bodies greater than 12.5mm (finger) |
|------|---|
| IP33 | protected against ingress of solid bodies greater than 2.5mm protected against sprays of water up to 60 degrees from the vertical (rain) |
| IP40 | protected against ingress of solid bodies greater than 1mm (wire) no protection against the ingress of moisture |
| IP43 | protected against ingress of solid bodies greater than 1mm (wire) protected against sprays of water up to 60 degrees from the vertical (rain) |
| IP44 | protected against ingress of solid bodies greater than 1mm (wire) protected against water splashed from all directions |
| IP54 | protected against limited ingress of dust (wet rooms/covered outdoor areas) protected against water splashed from all directions |
| IP65 | protected against ingress of dust protected against jets of water |
| IP66 | protected against ingress of dust protected against powerful jets of water or heavy seas |
| IP67 | protected against ingress of dust protected against immersion of water between 15cm - 1m for 30 minutes |
| IP68 | protected against ingress of dust protected against immersion of water under pressure for long periods |

IK RATING

above the surface)

| | 2889 (40 P. S. |
|------|--|
| IK02 | protected against 0.2 joules impact (equivalent to 0.25kg mass dropped from 80mm above the surface) |
| ІКОЗ | protected against 0.35 joules impact (equivalent to 0.25kg mass dropped from 140mm above the surface) |
| IK04 | protected against 0.5 joules impact (equivalent to 0.25kg mass dropped from 200mm above the surface) |
| IK05 | protected against 0.7 joules impact (equivalent to 0.25kg mass dropped from 280mm above the surface) |
| IK06 | protected against 1 joules impact (equivalent to $0.25 kg$ mass dropped from $400 mm$ above the surface) |
| IK07 | protected against 2 joules impact (equivalent to 0.5kg mass dropped from 400mm above the surface) |
| IK08 | protected against 5 joules impact (equivalent to 1.7kg mass dropped from 300mm above the surface) |
| IK09 | protected against 10 joules impact (equivalent to 5.0kg mass dropped from 200mm above the surface) |

protected against 20 joules impact (equivalent to 5.0kg mass dropped from 400mm above the surface)

protected against 0.14 joules impact (equivalent to 0.25kg mass dropped from 56mm